

GLTA



Introduction

Demographics

Our Performance

Effects of Expanded Public Transit

3

4

10

12

How Can We Help?



In March of 1987, The Greater Lapeer Transportation Authority commenced operation as a political subdivision of its incorporators.

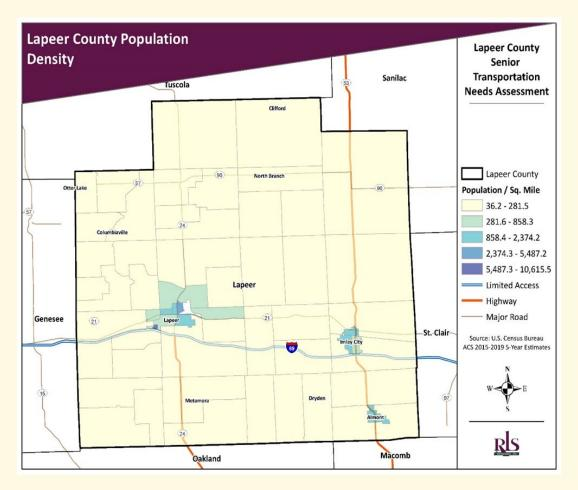
It is the front-line response to a growing demand of public transportation in the county of Lapeer.

GLTA has a continuing mission to provide safe, affordable, and reliable transportation to residents in the service area.



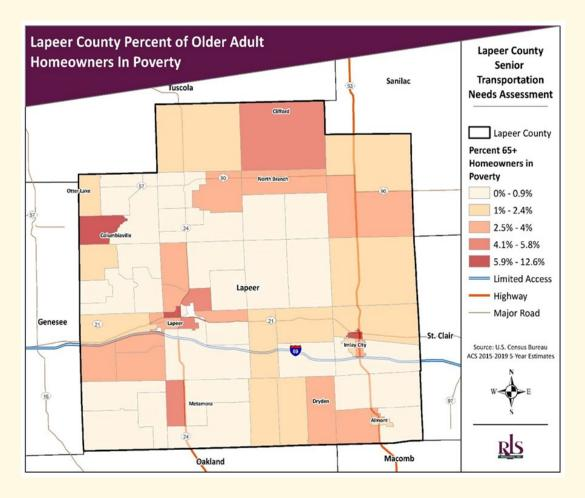
Demographic Analysis

K G Population Density



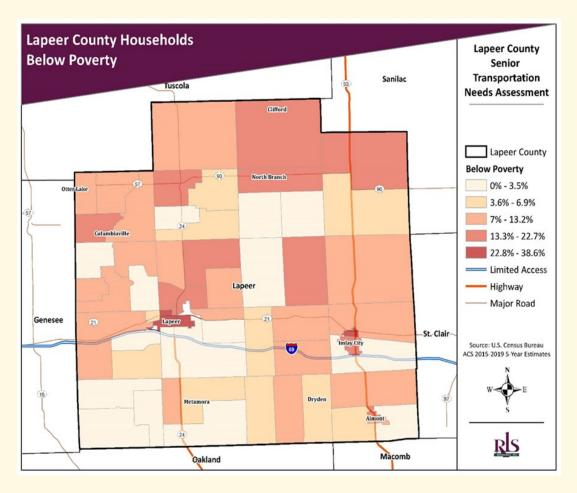
- As of 2019, there are an estimated 88,038 residents in Lapeer county.
- The highest density of people can be found west of the city of Lapeer.

K G Older Adult Population



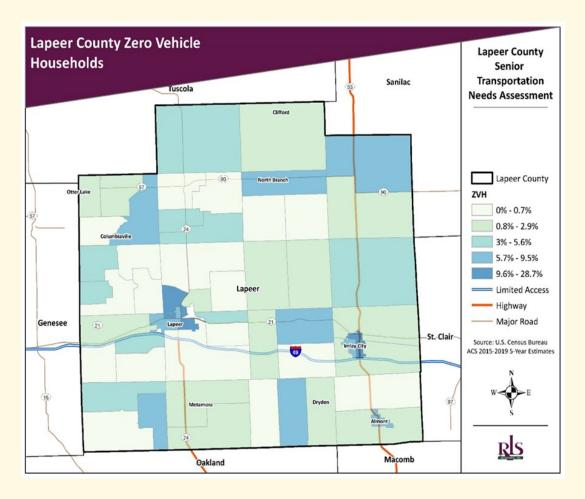
- Older individuals make up 18% of the population in Lapeer county.
- The highest groups of impoverished older adults reside in Columbiaville, the City of Lapeer, and Imlay City.
- From these areas, older adult homeowners, in poverty, range from 5.9% to 12.6%

K 7 Low Income Households



- Out of the entire population of Lapeer county, 11% of households are below Federal Poverty Levels.
- The highest percentage of impoverished households are in the City of Lapeer and Northern Imlay City.
- Other parts of the county, such as Columbiaville, Clifford, and North Branch have high rates of impoverished households.

Zero-Vehicle Households



8

- In 2019, Lapeer County had an estimated 33,700 households, 1,482 of which have no access to a car.
- The highest rates are found in the City of Lapeer and Imlay City with a range of 9.6% to 28.7%.
- Another significant portion of zero vehicle households are found in Columbiaville, Almont, and North Branch.

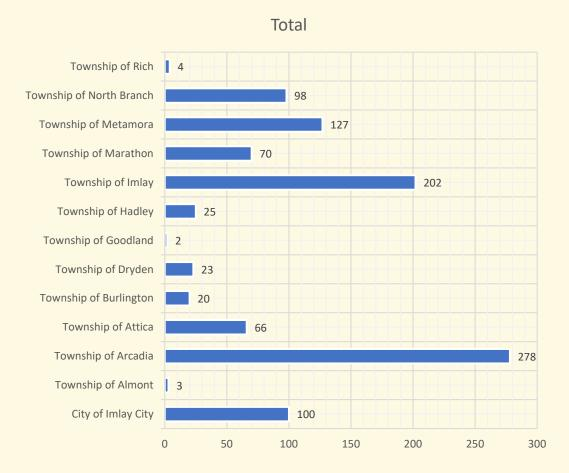
Our Performance

D Passenger Counts for the Year



- For 2022, there were 105,959 trips booked.
- Since COVID-19, ridership is returning to pre-pandemic levels.

K (j) Out-of-Area Ridership




- These trips happen between specific hours of 9am to 5pm.
- Out-of-Area ride requests have increased over 2022.
- Not all trips can be accommodated as GLTA has different parameters for Out-of-Area rides.
- Arcadia Township and Imlay Township have the highest rates of Out-of-Area rides.

Current Local Concerns

K 3 Survey Suggestions

- In 2022, the Lapeer County Transportation launched a Needs Assessment survey and received 176 responses from residents of Lapeer County about their concern for affordable transportation.
- 86% of respondents stated they were "concerned to some degree" about access to transportation.
- Of that, 38% stated they were extremely concerned.

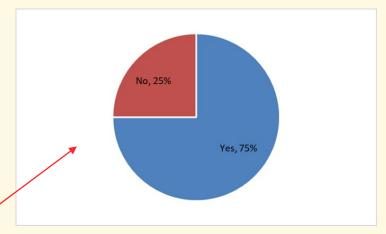


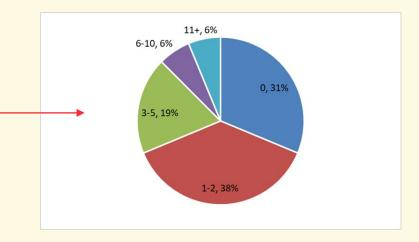
K (1) The Cost on the Citizen

- Since the COVID-19 Pandemic, many residents of Lapeer are facing new hardships with the rising cost of living.
- Transportation, especially gas, is one of the most expensive aspects of everyday life.
- Access to an affordable and reliable transportation service is the best way to relieve the stress of transportation costs.



- Local Doctors have noted how missing appointments can be detrimental to resident's health.
- Increased risk of health complications and death is one of the biggest concerns with local providers.
- 16 Local providers were asked if their patients had difficulty getting transportation; 75% responded "Yes"
- The same providers also responded that 2/3 of their patients have trouble attending appointments due to transportation issues.





Transportation is the center of the world! It is the glue of our daily lives.

Robin Chase – Co-Founder of ZipCar

K D How Can We Help?

• While there is great success with the operations of GLTA, there is an unmet need in areas outside of the City of Lapeer and the five surrounding townships.




- Grants can only provide temporary operational revenues.
- Millages, being a sustainable revenue, can help alleviate the unmet needs of many residents in the county.



Benefits of Expanded Public Transit

- Lapeer county residents would have a number of benefits with an expanded GLTA millage:
 - An increased scope of same-day service. Life happens and sometimes you just need a ride to help.
 - Lowered cost of transportation on the individual. Currently, Out-of-Area rides range from \$3.50 to \$16.00 per one way trip. Compare it to the Service Area's rates of \$1.50 to \$3.00.
 - Increased job opportunities and independence.
 Individuals who may not own vehicles or be able to drive would be granted opportunities to get to work or run errands as they need.
 - Increased accessibility for health services.
 A healthier population is a happier and more productive population.





Thank You!

We would like to extend a special "Thank You!" to the Lapeer County Transportation Coalition for their continued support of the GLTA.

